SE1022-DSP Lock-In Amplifier

1 mHz to 102 kHz





Features

- 1 mHz to 102 kHz frequency range
- 1 nV to 1 V full-scale sensitivity
- Time constants from 10 μs to 3 ks
- >120 dB dynamic reserve
- Automatic adjustment
- Multiple-harmonic measurement
- FFT spectral analysis
- 5.6 inch color TFT-LCD screen

Overview

SE1022 Digital Lock-in Amplifier provides an excellent performance within its bandwidth from 1 mHz to 102 kHz. With the advantage of the latest digital signal processing technology and high-precision 24-bit ADC, SE1022 can easily detect the phase and the magnitude of weak signals overwhelmed by various large noise. The performance of SE1022 is as good as other lock-in amplifiers all over the world, even better than them in some certain parameters, such as measurement accuracy, SNR, dynamic reserve. Otherwise, SE1022 integrates some special functions like multiple harmonic measurement and FFT, which meets the needs of scientific research and industrial application well.

Input Channel

SE1022 detects an input signal in a single-ended mode or a differential voltage mode. With an ultra low-noise pre-amplifier, the input noise is as low as 5 nV/ $\sqrt{\text{Hz@997}}$ Hz. The input impedance is 10 $M\Omega$ and the full-scale input voltage sensitivity ranges from 1 nV to 1 V. Besides, SE1022 can be used for current measurement with gains of 10^6 or $10^8 V/A$. Two line filters (50/60 Hz and 100/120 Hz) are designed to eliminate power frequency interference. A programmable gain amplifier is used to adjust the dynamic reserve of the system, so that SE1022 can keep a high dynamic reserve of 100 dB. The high-precision 24-bit ADC has a sampling rate of 312.5kSPS, and the excellent anti-aliasing filter in front of the ADC can effectively prevent signal aliasing.



SE1022-DSP Lock-In Amplifier

1 mHz to 102 kHz

Reference Channel

The reference signal can work in external mode or internal mode. In internal mode, a precise and stable internal oscillator generates sine wave as an internal reference that is multiplied by the input signal. This internal signal is without any phase noise. With the digital phase-shifting technique, the phase resolution of the reference signal is 0.01°. SE1022 can work at any fixed frequency from 1 mHz to 102 kHz in this mode. In external mode, the reference signal can be a sine wave or a TTL pulse or a square wave. The rising or falling edge of the external reference signal triggers the Phase Lock Loop (PLL) to lock the external signal. Based on the frequency of the reference signal, the SE1022 can detect the harmonics of the input signal. The maximum harmonic signal frequency can reach 32,767 times the fundamental frequency, and the maximum harmonic frequency cannot exceed the maximum operating frequency of the instrument by 102 kHz.

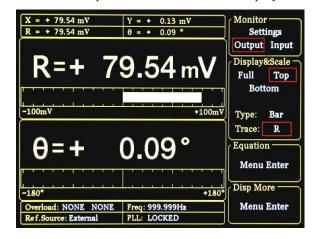
Digital Demodulator and Output Filter

The key component of the SE1022 is the digital demodulator. Compared to traditional analog lock-in amplifiers, the SE1022's internal digital demodulator effectively rejects the measurement errors caused by DC drift and offset. In addition, by optimizing the multiplication of the internal

coherent signal of the digital demodulator, the calculation error is minimized so that the instrument can accurately detect the input weak signal. Time constants of the output low-pass filter from 10 µs to 3 ks can be selected with a choice of 6, 12, 18 or 24dB/oct rolloff. This low-pass digital filter is implemented using a high performance digital filter with a sample rate of 312.5 kHz. The digital demodulation and the low-pass filter used in SE1022 guarantees a high dynamic reserve (>120dB), accurate phase (absolute phase error <1°). Moreover, when the frequency of the input signal is lower than 200 Hz, A synchronous filter can be used to eliminate the influence of the harmonics of the reference signal, ensuring that SE1022 can detect a low frequency signal quickly and effectively.

Display

SE1022 has a 5.6-inch 640 × 480 color TFT-LCD. The measurement results of SE1022, such as X, Y, R, and θ , are shown in numerical form, bar graph, X-Y chart and polar coordinates on the display.

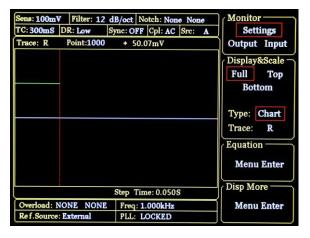




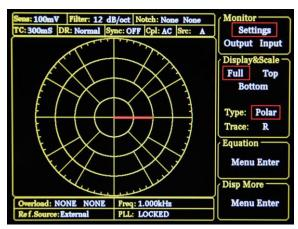
SE1022-DSP Lock-In Amplifier

1 mHz to 102 kHz

In X-Y chart, SE1022 shows the trend of test results over time, and check the value by using knob control cursor.



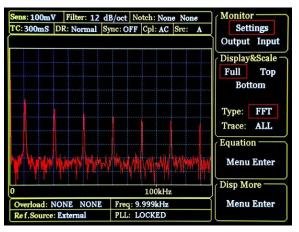
In addition, SE1022 can also uses polar coordinates to display the in-phase component and quadrature component of the input signal. All of these display modes can be easily adjusted by manual or automatic operations.



FFT Spectral Analysis

SE1022 integrates a high precision FFT analysis

function from 1 mHz to 102 kHz in order to analyze the noise component of the measured signal in real time.



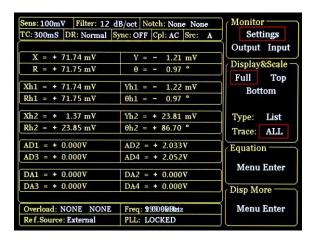
Simultaneous Multiple-harmonic Measurement

In the traditional lock-in amplifiers, only the fundamental frequency signal or a certain harmonic signal can be measured at one time, so it cannot meet the requirement of multipleharmonic measurement in some occasions. On the contrary, SE1022 uses a flexible digital framework combined FPGA and ARM, which make it practicable and efficient to measure 3 harmonic components simultaneously, which means that one SE1022 is equivalent to three traditional lock-in amplifiers. The maximum harmonic signal frequency can reach 32,767 times the fundamental frequency, but the maximum harmonic frequency cannot exceed the maximum operating frequency of the instrument by 102 kHz.



SE1022-DSP Lock-In Amplifier

1 mHz to 102 kHz



Internal Oscillator

The internal oscillator of SE1022 generates a low distortion (–80 dBc) sine reference signal varying from 1 mHz to 102 kHz, which has a high frequency resolution of 1 mHz. The frequency and amplitude of the reference signal can be set by using the front panel of SE1022 or communication interface. When SE1022 is set in the external reference mode, the internal reference signal is phase-locked with the external reference signal.

Signal Generator

SE1022 uses a high precision digital-to-analog converter (DAC) to output a sine wave signal at the same frequency as the internal reference signal. The amplitude and phase of the output sine wave can be set through the SE1022's display, where the maximum amplitude of the sine wave is 5 Vrms.

Manual Operation

The parameters are convenient to be adjusted by the soft keys besides the display and the numeric keypad on the front panel, such as the internal oscillator frequency and the SINE OUT amplitude.

Auto Function

SE1022 can automatically adjust itself into different optimal operating modes for different input signals, such as Auto Gain mode, Auto Reserve mode and Auto Phase mode. This function makes it easier for users to measure signals more efficiently.

Interface

SE1022 uses RS-232 to USB interface as standard. GPIB interface is also provided as an optional interface. Through communication interfaces, all instrument functions can be controlled and all data can be read in real-time. Meanwhile, all interfaces of SE1022 are distributed on the front panel and the rear panel.

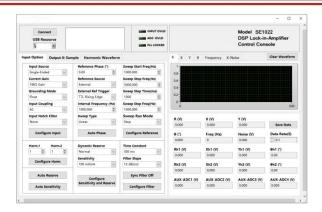
Remote Operation

Users can use PC to control SE1022 through communication interfaces, including setting the parameters and reading the measurement data. SE1022 is equipped with a free LabVIEW program, which makes it easy to use in complex scientific experiments.



SE1022-DSP Lock-In Amplifier

1 mHz to 102 kHz



Technical Specifications

Signal Channel

Voltage Input Mode Single-ended or Differential

Full-scale Sensitivity 1 nV to 1 V in a 1-2-5

sequence

 $1 \text{ fA to } 1 \mu A$

Current Input 10^6 or 10^8 V/A

Impedance

Voltage $10 \text{ M}\Omega$ // 25 pF,

AC or DC coupled

Current $1 k\Omega$ to virtual ground

C.M.R.R >100 dB to 10 kHz,

decreasing by 6 dB/oct

Dynamic Reserve >120 dB

Gain Accuracy 0.2% typ, 1% max Voltage Noise $5 \text{ nV}/\sqrt{\text{Hz}}$ at 997 Hz Current Noise $15 \text{ fA}/\sqrt{\text{Hz}}$ at 97 Hz

13 fA/√Hz at 997 Hz

Line Filters 50/60 Hz and 100/120 Hz

Gounding BNC shield can be grounded

or floated via $10 \text{ k}\Omega$ to

ground

Reference Channel

Input

Frequency range 1 mHz to 102 kHz Reference input TTL or Sine

Input impedance $1 \text{ M}\Omega//25 \text{ pF}$

Phase

 $\begin{array}{ll} \mbox{Resolution} & 1 \ \mu\mbox{deg} \\ \mbox{Absolute phase error} & <1 \ \mbox{deg} \\ \mbox{Relative phase error} & <1 \ \mbox{mdeg} \end{array}$

Orthogonality 90°±0.001°

Phase noise

Internal ref. Synthesized, <0.0001°rms

at 1 kHz

External ref. 0.001°rms at 1 kHz (100 ms

time constant, 12 dB/oct)

Drift $<0.01^{\circ}/^{\circ}$ C below 10 kHz

 $<0.1^{\circ}/^{\circ}$ above 10 kHz

Harmonic Detection 2F, 3F, ...nF to 102 kHz

(n<32767)

Acquisition Time

Internal ref. Instantaneous acquisition External ref. (2 cycles + 5 ms) or 40 ms,

whichever is larger

No.367, Fuxing N. Rd.,105 Taipei, Taiwan Tel: +886.909 602 109

sales@salukitec.com www.salukitec.com



SE1022-DSP Lock-In Amplifier

1 mHz to 102 kHz

Demodulator

Stability

Digital output no zero drift on all setting no zero drift on all setting no zero drift on all setting Analog output $<5 \text{ ppm/}^{\circ}\text{C}$ for all dynamic

reserve settings

Harmonic Rejection -90 dB

Time Constant $10 \mu s$ to 3 ks (<200 Hz)

10 μs to 30 s (>200 Hz) (6, 12, 18, 24 dB/oct

rolloff)

Synchronous Filters Available below 200 Hz

(18, 24 dB/oct rolloff)

> Internal Oscillator

Frequency

Range 1 mHz to 102 kHz Accuracy $2 \text{ ppm} + 10 \text{ } \mu\text{Hz}$

Resolution 1 mHz

Distortion -80 dBc (f<10 kHz),

-70 dBc (f>10 kHz)

Amplitude 0.001 to 5 Vrms

Accuracy 1%

Stability 50 ppm/℃

Output Sine output on front panel

TTL sync output on rear

panel

Interfaces

RS-232 to USB interface, and IEEE-488 interface (optional).

Display

Screen 5.6 inch, 640×480 TFT
Screen Format Single or dual display

Display Quantities Each display shows one trace,

traces can be defined as X,Y,R,0

Display Types Numerical form, bar graph, polar

plot and strip chart

Outputs

CH1 and CH2 Outputs

Function Output X, Y, R, θ Output voltage ± 10 V full scale,

30 mA max output current

Update rate 312.5 kHz

General

Power Requirement

Voltage 220 - 240 VAC,

100 - 120 VAC (optional)

Frequency 50/60 Hz Power 30 W

Dimension 448 (W)×148 (H)×513 (D) mm

(with feet)

Weight 11kg

No.367, Fuxing N. Rd.,105 Taipei, Taiwan Tel: +886.909 602 109 sales@salukitec.com www.salukitec.com

